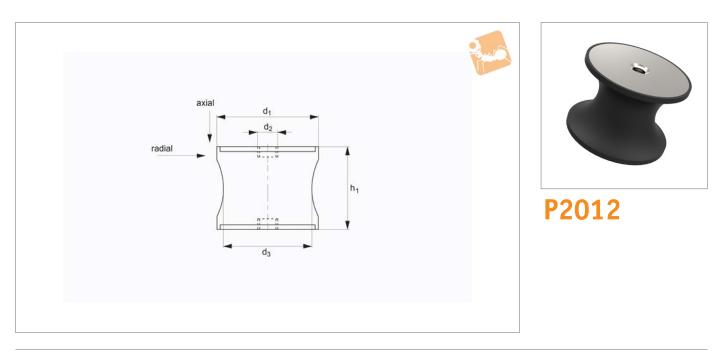


Anti-Vibration Components



Material

Rubber on silver zinc plated steel (rubber hardness - 55 Shore A).

Technical Notes

For rubber mounted on stainless steel see

part no. P2013

Tips

These cylinders are used to reduce vibration by allowing some movement (in axial and radial as shown in drawing). Typically used in machinery, compressors, air conditioning units, light engineering equipment etc.

Order No.	Compression max.	d_1	h ₁	d ₂	d ₃	Axial load kgf	Radial load kgf
	max.					max.	max.
P2012.020-020	2.5	20	20	M 6	12	12	3.0
P2012.030-025	4	30	25	M 8	24	40	4.0
P2012.040-028	5	40	28	M10	22	30	2.5
P2012.060-036	5	60	36	M10	37	40	7.0
P2012.060-043	4	60	43	M10	35	75	12
P2012.060-060	6	60	60	M10	51	150	30
P2012.070-056	6	70	56	M12	50	220	45
P2012.080-065	8	80	65	M12	70	400	55
P2012.090-050	4	90	50	M12	80	800	65
P2012.095-076	9.5	95	76	M12	80	400	70
P2012.090-077	7	90	77	M12	79	500	70
P2012.108-085	10	108	85	M16	95	800	75
P2012.130-096	13	130	96	M16	115	1.400	70





General Anti-vibration Cylinders

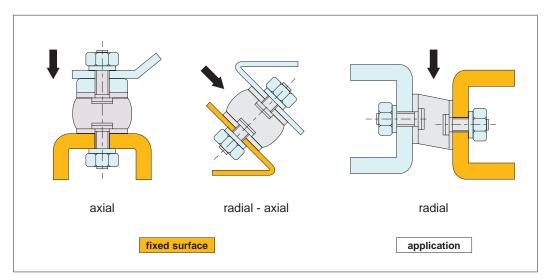
installation methods for cylinders



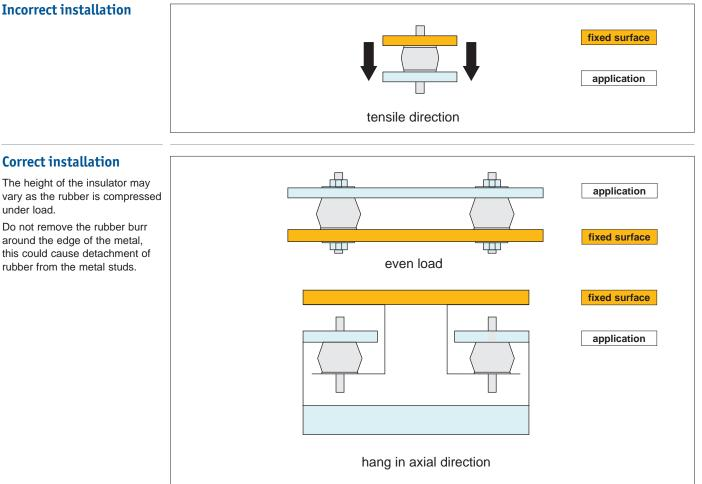
ov-W61040-AP2004-T-W61242-AP2025-T-Inh- Updated -28-10-2022

Acceptable loads

Cylindrical mounts are never to be used in tension, they should only be used in axial or radial. Radial loads are however considerably less than axial loads. Parts with small diameters (d₁) and relatively long lengths (h) cannot accept radial loads.



Installation



AN ESSENTRA COMPANY